

a big leap. Led by our new slogan and the new thinking underlying it, we will become a company that keeps challenging itself

to unlock new possibilities for people and the planet.

## Hyundai Motor Company

http://worldwide.hyundai.com GEN. LHD 1912 ENG. Copyright © 2019 Hyundai Motor Company. All Rights Reserved.



# Build success with a trustworthy partner.

A reliable partner who promises success.

The HD78 GT provides optimal conditions for your business.

No matter what type of freight, the HD78 GT ensures effectiveness, while providing value beyond transporting goods.

The HD78 GT promises to be your reliable partner by providing a safe environment for operation and by maximizing profits.

The HD78 GT is designed to perform with efficiency, proficiency, and comfort, allowing you to be ready for your next customer in no time.





## Perfect balance of form and function.

Stylish and practical, HD78 GT achieves a perfect balance of form and function. It's now easier than ever to access the cabin thanks to the wider cabin door and improved step design. Distinctively styled head- lamps deliver more lumens than ever for better nighttime visibility while the dimensions and geometry of the radiator grille have been carefully calibrated to optimize engine cooling. Door mirrors, front and side glass have all been enlarged resulting in a much wider eld of view that promotes safer, more con dent driving. Thoughtful design puts HD78 GT ahead of the competition.









Wider Windshield Glass, Wider Side Glass



Grip-Type Door Handle



## A surprisingly spacious cabin.

There's a time to work hard and then there's a time to rest and relax. HD78 GT loves the challenge of a difficult job but its cabin provides the perfect mix of business and pleasure. From the new and improved driver seat to the tilt and telescopic steering wheel adjuster, good ergonomic design reduces much of the stress and strain of a tough, demanding job.



#### Extra Spacious Cabin\*

Improvements to the cabin design start with increases to the key dimensions. Taller and longer, the new cabin has a pleasant spacious feel. With more headroom and legroom than ever to enjoy, driving is guaranteed to be more comfortable.

\*It is large and wide compared to HD series.





#### Easy Entry Steps

Strong steps sit lower and are wider and deeper while perforations maximize traction.



## Easy Ingress & Egress

One repetitive task that truck drivers face each day is climbing a step to get in and out of their trucks. To minimize the effort required, Hyundai engineers have lowered the height of the step while lengthening and widening it for a more secure footing.



## Suspension Seat (Super Cab)

The thicker backrest and inclined track in the suspension make the seat have an adjustable range of up to 225 mm. The backrest single-row inclination angle is 38°, and the half-row inclination angle is 54°, which can be



# Comfortable interior, spacious and practical storage.

Everyone knows people work better in the best conditions. The interior of the HD78 GT is built to increase driver and crew satisfaction, to relieve long distance fatigue and stop and start stress. It was developed by driving professionals and proven over every kind of road imaginable.



#### More Storage Space

HD78 GT offers more than a sufficient amount of storage options.

A tally of the various compartments adds up to 38.5 liters in total storage space.



Center Console



Roof Conso



Glovo Po





Parking Console



Door Pocket

#### Super Cab Rear Space

Super Cab brings the advantage of extra rear space for storing tools or other essential items.







## More power, less fuel.

New E2.9 Engine with 160 horsepower boasts excellent gas mileage, and operates in concert with a transmission that is known for its efficiency and durability, resulting in powerful, yet smooth operation, even at low RPMs. The versatile HD78 GT will lower your operating costs with its high performance in the field and in the city.

M035S5 : Advanced 5-speed / E-engine



## New E2.9 Engine

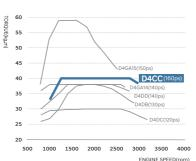
## High efficient, powerful intelligent engine for TCO savings





Max.Torque 40 kg.m

Displacement 2.9 (



Engine		Disp.	Power (ps)	Torque (kg·m)	Fuel System	Turbo	
F	D4GA15	3.9	150	59	1,800 barw	WGT	
E	D4CC	2.9	160	40	2,000 bar	VGT	
F-d	D4GA14		140	38	1,800 bar		
W	D4DD	3.9	140	38	1,600 bar W0		
4D	D4DB	3.9	130	38	Mechanical		
	D4DC		120	30	Mechanical	-	



## 4th Generation Common Rail System

High pressure (2,000 bar) injection system provides more power, less fuel



## VGT with double axle

vane for high durability



## PVD Coated Chain

Wear resistant coated chain for extended life time \*PVD: Physical Vapor Deposition



## ECU

ECU for multi injection for reducing noise & vibration



# Wider Cab Tilting Angle The cab can be turned over at 46°. The space layout of the wiring harness and pipeline is ample with a clear arrangement and the parts are easy to be identified. Alternative common and vulnerable parts can be easily found in various regions, making maintenance more convenient.

## **Built tough for unsurpassed** durability and reliability.

Even at maximum cargo carrying capacity, HD78 GT has been designed to travel confidently over the bumpiest of roads. Its ladder-frame chassis can safely withstand high torsional and flexing forces because it is built with a high-quality steel produced by Hyundai Motor Group affiliate Hyundai Steel. Also cross-member reinforcement helps resist twisting and bending.



#### Anti-collision Beam of the Door

The door has a folded dome steel structure to prevent being deformed, which can improve the safety when it is struck.



#### High Strength Cab

The cab uses imported high tension steel, and the whole steel welding has a safe design.



## Straight-Through Frame

**Excellent Rust Resistance** 

from rusting and improving its durability

HD78 GT uses a straight-through frame, which has stronger carrying capacity and standard holes for straight alignment so as to facilitate the engine refitting.

The cab, frame and cargo box should have a thicker coating; the main parts of the body should be edged and sealed as well, and anti-rust materials should be used to prevent the body







Rear Multi-leaf Spring





## Whatever your payload.



HD78 GT offers outstanding customer satisfaction through a wide range of choices, including multiple wheelbase options, a standard cab, and a super cab. The reinforced rear axle has a 5,500kg maximum weight ratings so your cargo rides safely without worry. Powertrains are tailored to match respective cargo hauling capacities.

#### Different Cab Width For Various Uses.

Choose your style of cab from a variety of options to cater to your needs.

Short Wheel Base 3,300mm

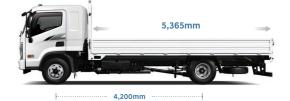
Long Wheel Base 3,850mm

Extra long Wheel Base 4,200mm









## Driving safety.

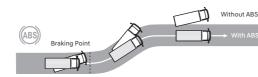




Fully Covered Rearview Mirror (Heating Function) Drivers will see much more with these new side mirrors. The main mirror is now 10mm taller while the newly added sub-mirror is convex-shaped to maximize rearview coverage. This dual mirror set-up eliminates the blind spot area and provides a much wider field-of-view for safer, more confident driving. Ensuring the view and providing two types of rearview mirrors with a width of 2170mm/2450mm

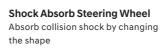
## ABS (Anti-lock Braking System)

ABS instantly detects and prevents dangerous wheel lock which can cause the loss of directional stability. ABS brings the vehicle to a safe, controlled stop. (Option)



### Improved Brake Performance

Maximized braking power compared to its predecessor, HD78 GT requires 4.6m less to come to a full stop from 60km/h







## Better performance in NVH.



#### **NVH Performance**

it can improve the vibration and noise of the cab, engine, chassis and other components while idling or driving, maintain a stable NVH performance and ensure a good driving environment. The cab has two sealant strips and full package interior decoration to improve internal noise and enhance comfort in the cab.



Improve TM Rubber



Improve Vibration

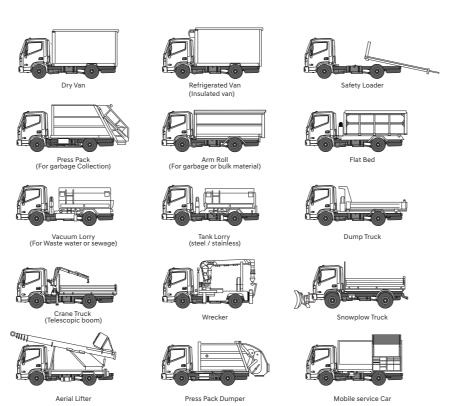


**Double Sealing Weather Strip** 



# A diverse lineup optimized for business.

Whatever your type of business,
there's an HD78 GT that's right for you
HD78 GT are available in a wide variety of styles
to suit every purpose.
and with hyundai's rock-solid reputation for durability and relibility,
you can make your choice with complete confidence.





## Equipment



Steering Wheel



Adjustable Steering Wheel



Multifunction Lever



Sunvisor



Advanced Maintenance Alarm System



Auto Cruise Control

HYPER SILVER



Front Underview Mirror



Frame Standard Hole Application (50mm Apart)



FUPD (Front Underrun Protection Device)



RUPD (Rear Underrun Protection Device)



Wide Mud Guards

**INKY BLUE** 



Front End-outline Marker Lamps

## **Exterior Color**

CREAMY WHITE





7.50R16-14 Silver Wheel

## Wheels



## **Main Specifications**

ITEM MODEL		HD78 GT									
Drive system		4X2									
Cab			Standard	.,	``_	Super					
Wheelbase		Short	Long	Extra Long	Short	Long	Extra Long				
		3,300	3,850	4,200	3,300	3,850	4,200				
Dimensions (mm)		3,300	5,050	1,200	3,300	3,030	1,200				
Overall (C/Cab)	Length	6,030	6,990	7,455	6,030	6990	7,455				
	Width	2,025									
	Height	2,360									
Wheel Tread	Front	1,750									
	Rear	1,680									
Overhang (C/Cab)	Front	1,120									
	Rear	1,530	1,980	2,055	1,530	1,980	2,055				
C.A (Cab to Rear axle)		2,700	3,250	3,600	2,400	2,950	3,300				
C.E (Cab to End of frame)		4,230	5,230	5,665	3,930	4,930	5,365				
Min. ground clearance		270									
Minimum turning circle (mm)		6,600	7,400	7,700	6,600	7,400	7,700				
Weight (kg)											
*Max gross vehicle weight		7,800									
	Front	2,950									
	Rear	4,850									
Engine											
Applied engines		D4CC									
Piston displacement (cc)		2,891									
* Max. Power (ps/rpm)	Euro 3/4	160 / 3,000									
* Max. Torque (kgm/rpm)	Euro 3/4	40 / 1,250~2,800									
Electrical system	Battery	12V-105AH MF									
	Alternator	12V-130A									
	Starter	12V-2.2kW									
	Injection pump	Common Rail System									
Fuel system	Governor	Electrical Type by ECU									
	Fuel filter	Spin-on type									
Transmission				1400	505						
Model		M035S5 Floor shift, 5 speed manual									
Type Rear axle				Floor shirt, 5 s	реец тапиаг						
Model				OFFV16	92254						
Туре		055Y168325A Full floating type									
Capacity (kg)		5,500									
Capacity (kg)	Туре	5,500 Single reduction, Hypoid gear									
Final reduction gear	Ratio	5.857 (OPT: 6.143)									
Gear oil	Katio			nd SAE classification service 85W/90							
Front axle			Al	r classification service de 5 and	SAL classification service 65v	V/ 30					
Туре				Reverse elliot t	vne "I " heam						
Capacity (kg)		Reverse elliot type " I " beam 3,100									
Tire & wheel				5,11							
Туре		Single front, Dual rear									
Tire	Front / Rear	7.50R16-14PR (OPT : 8.25R16-16, 215/75R17.5-14)									
Wheel	Front / Rear	16 x 6.00 (OPT: 17.5 x 6.00, 16 x 6.50)									
		10 x 0.00 (01 1 . 11.3 x 0.00)									

<sup>1)</sup> Hyundai Motor Company reserve the right to make change in specifications, equipment and design or to discontinue models or options without notice at any time.

<sup>2)</sup> Some of equipment illustrated or described in this catalogue may not be supplied as standard equipment and may be available at extra cost.

<sup>3)</sup> This vehicle specifications may differ per country and allow for production tolerance.

<sup>4)</sup> The colour plates shown may vary slightly from the actual colours due to the limitation of the printing process.

<sup>5)</sup> Please consult your dealer for full information and availability on detail specifications.